Nagano Engineering Campus Garbage Separation Rules

Revised: 2018/4/1 Campus Administration, Environmental Committee Recycling Group



Burnables

- **★dirty plastic items ★paper cartons (flatten them!)**
- *paper garbage *disposable heat packs
- **★**cold packs **★**desiccants, etc.













University Co-op Recycle





- ★Put lunch containers & chopsticks in the nearest recycle box
- ★Lunch container films, lids & wrappers are burnable garbage



PET Bottles

★Marked with 🖒



★Crush the bottles, dispose of the labels as soft plastic items and put the caps into the PET bottle cap disposal bin



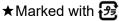


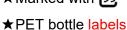


Empty and wash the bottles!



Soft Plastic Items














★Clean plastic items that can be crushed by hand, plastic bags

Put dirty plastic items into the burnables!



Styrofoam





★Put plastic items without the above symbols like those shown in the photograph below into the non-burnables!







★Tie large pieces together, put small pieces in a bag



XShinshu University garbage disposal rules may be different from those of Nagano City

*Strictly adhere to the recycle center separation rules *Disposal of personal items is strictly prohibited If you are unsure of how to dispose of something, contact the Administration Office at Ext. 5032



Non-burnables















- **★**aluminum foil **★**CDs/DVDs ★ceramics
- ★glass items (put in a bag then into the glass disposal bin)
- ★umbrellas (the plastic part is burnable)
- **★**plastic caps from glass bottles
- ★cutting tools, razors
- ★Put wood together in one place
- ★ Electrical appliances (TVs, washing machines, refrigerators, air conditioners), PCs, lab equipment, must be disposed of during the special non-burnable waste collection days held twice a year
- ★Put ink cartridges and toner cartridges into the recycle box at the Univ. Co-op
- ★ Needles cannot be disposed of. Contact the Administration Office at Ext. 5032



From Research

- ★ Chemicals from lab experiments cannot be discarded! (contact the Admin. Office)
- ★Wash empty chemical bottles, then put them in the chemical bottle disposal bin
- ★Wash chemical plastic bottles and cans, then put them in the designated disposal bin
- ★Remove metal caps and dispose of them with cans
- ★ Plastic caps from chemical containers are non-burnable garbage
- ★Put glassware in a bag, then into the glassware disposal bin



Metals







- ★Put into the disposal bin
- ★ Metal extracted from disassembled equipment (Put others into non-burnables)



Fluorescent Lights



- ★Put the (broken) fluorescent lights into the light disposal bin
- ★Remove the lights from the box or bag!



Cans





- ★Wash Aluminum or steel cans, then put them in the can disposal bag (Empty them!) Put cans in a bag!!
- ★Put spray or candy cans into the disposal bin



Glass Bottles



- ★Wash the bottles (Empty them!), put metal caps into the can disposal bin
- XPut broken bottles in a bag, then into the glass disposal bin in the non-burnable garbage area
- *Take beer bottles to the University Co-op, sake bottles to a liquor store



Batteries





- ★Put in the battery disposal bin
- XPut rechargeable batteries (NiCd, Li-ion, automobile) & button batteries into the disposal basket



Paper



- ★ Separate into "cardboard", "newspaper, magazines, other paper", "shredded paper (put in a bag)" XNote: thermal paper, photos, waterproof paper
 - & carbon paper are burnable garbage